

Budget Overview

- ∞TLC PEAK Priorities
- ∞2023 Key Objectives
- ∞Detailed Budget
 - ∞Revenues
 - ∞Expenses
- ∞Cost Recovery
- ∞Capital and Infrastructure
- ∞Breakdown of Municipal Contribution
- ∞Operating
- ∞Capital
- ∞Infrastructure
- ∞Summary








Peak Priorities



Personnel
Engaging Stakeholders
Asset Management
Key Service Levels



2023 Objectives



Employee Engagement, Safety, Development and Recognition

- **Internal Staff Satisfaction Survey**
- Health and Safety Advisor
- Scholarship Program

Customer Experience, Safety & Stakeholder Engagement

- Expanded self-serve & online opportunities
- Locker Retrofit Phase 2
- Enhanced security cameras

Building Enhancements & Upgrades

- **Evaporative Condenser and Cooling Tower**
- **Facility Audit**
- Preschool Room Upgrade Phase 2
- Program Space flooring and furniture
- Pool Headwall and Starting Blocks

Operating Overview

- Revenues \$5,871,073
- Operating Expense (less depreciation) - \$8,023,732
- Operational Cost Recovery 73.17%



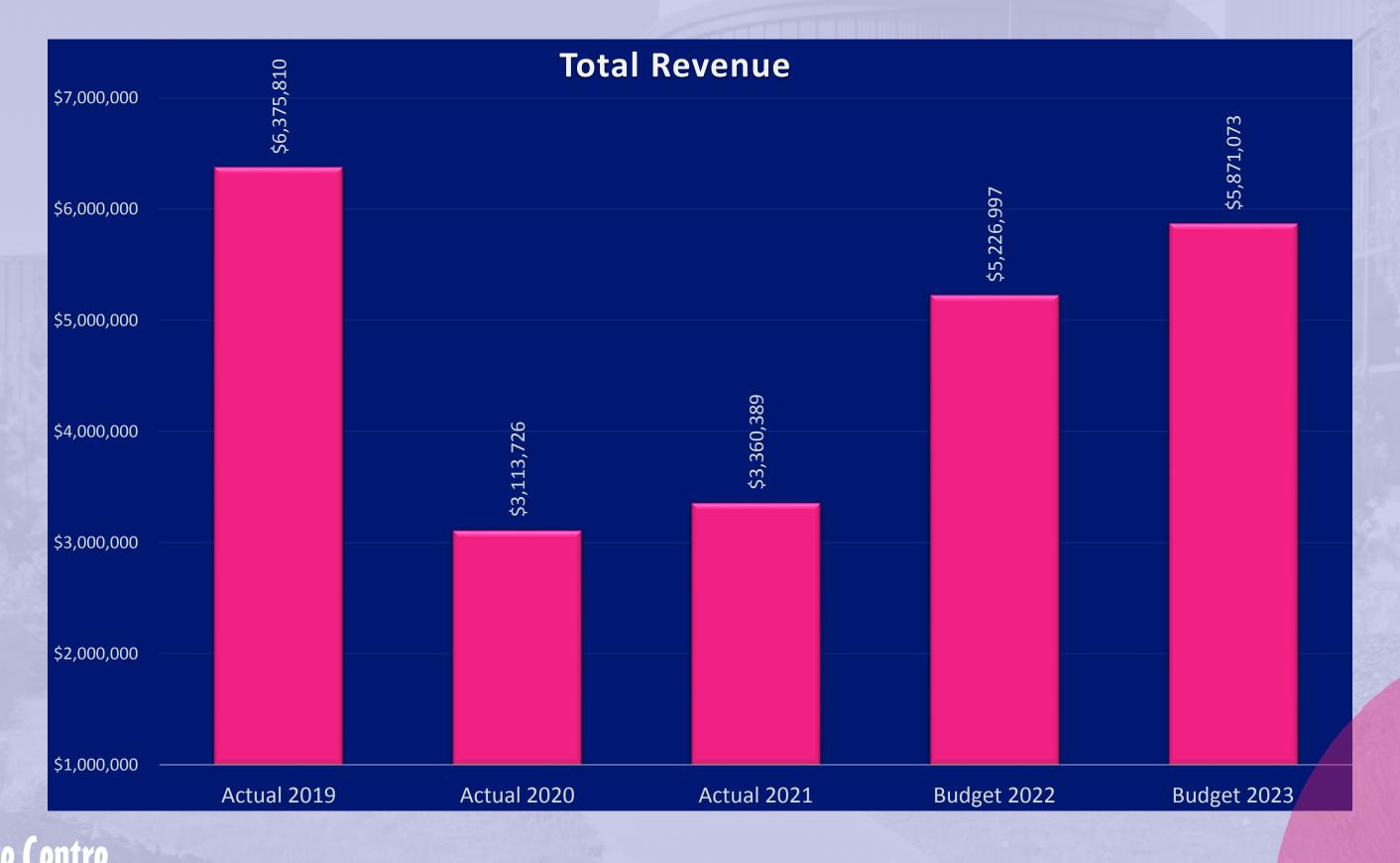


2023 Revenues

Earned Revenues	Approved 2022 Budget	Draft 2023 Budget
Memberships, Passes and Admissions	2,302,849	2,751,485
Programs and Services	1,079,760	1,180,300
Facility Rentals and Events	996,800	1,073,800
Administration (miscellaneous)	847,588	865,488
Total Revenues (excluding municipal operating contribution)	5,226,997	5,871,073



5 Year Revenue Comparison

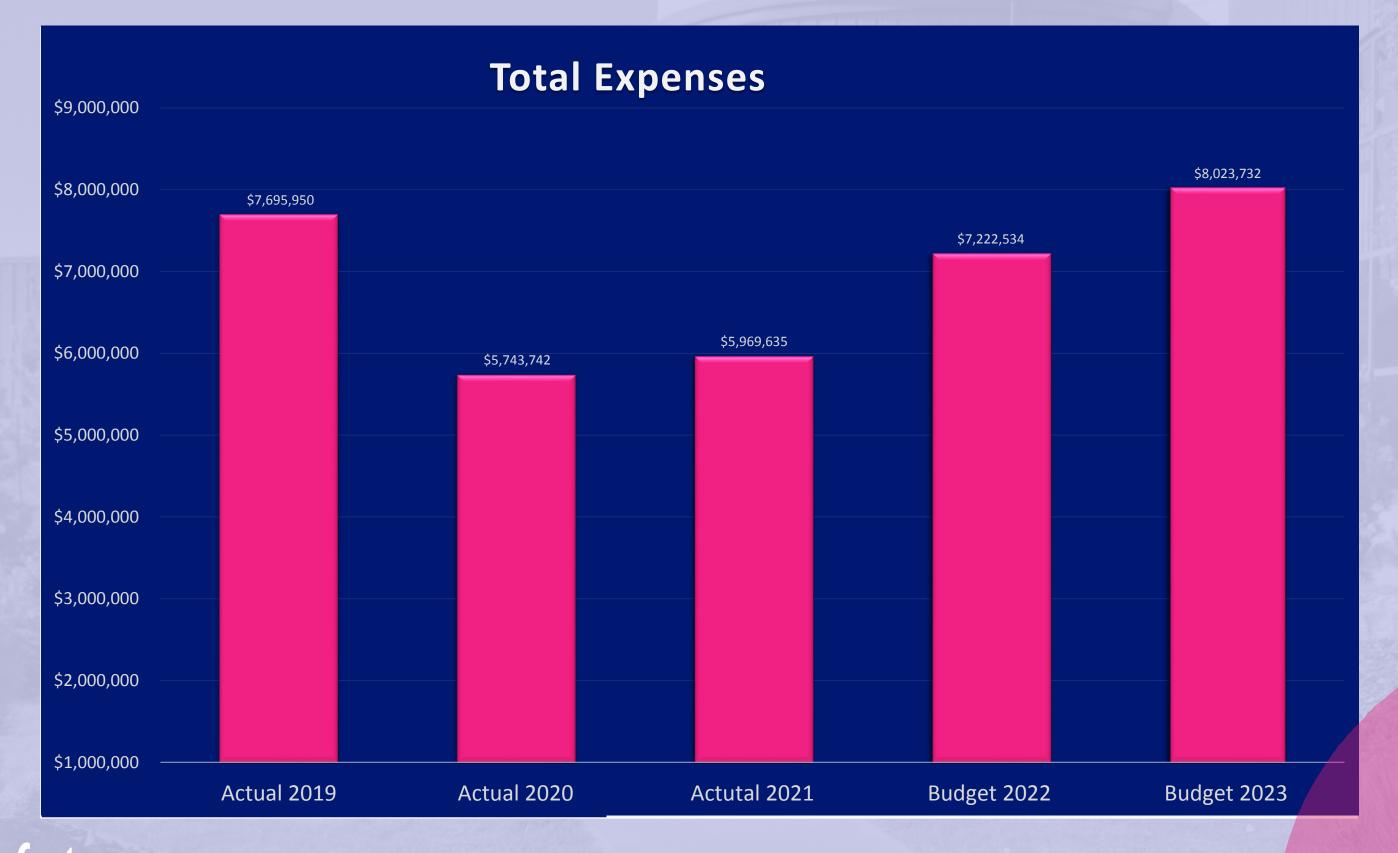


2023 Expenses (excluding depreciation)

Expenses	Approved 2022 Budget	Draft 2023 Budget
Salaries and Benefits	4,034,265	4,684,287
Materials, Goods, Supplies	2,226,269	2,276,765
Utilities	962,000	1,062,680
Total Expenses	7,222,534	8,023,732



5 Year Expense Comparison



Cost Recovery 2023 - 73.17%

YEAR	BUDGETED COST RECOVERY	ACTUAL COST RECOVERY
2019	78.73%	77.95%
2020	77.87%	54.51%
2021	74.48%	56.10%
2022	72.37%	
2023	73.17%	



Capital Budget Funding Request

2023 Request = \$355,950

- Skid Steer
- Concourse Soft Seating
- Gravel Spreader
- Ice Edger
- Pool Access Stairs
- Annual Fitness Equipment Replacement
- Enhanced security cameras







Infrastructure Funding Request

2023 Request = \$646,750

- Facility Audit
- Locker Retrofit Phase 2
- Preschool Program Space Upgrades Phase 2
- Multi-purpose room (new) flooring and amenities
- Parking lot maintenance
- Pool pumps (rebuild)
- Pool Headwall and starting blocks

Municipal Contribution Summary

Municipal Contribution	Approved Budget 2022	Draft Budget 2023
Operating	1,995,537	2,152,658
Capital/lifecycle	0	355,950
Infrastructure	364,875	646,750
Total Municipal Contribution	2,360,412	3,155,358





2023 Budget Summary



- ∞Internally generated revenues have increased by 10.29%
- ∞ Expenses have increased by 8.92%
- ∞Municipal operating contribution increased by 7.87%
- **∞Operating cost recovery of 73.17%**

